



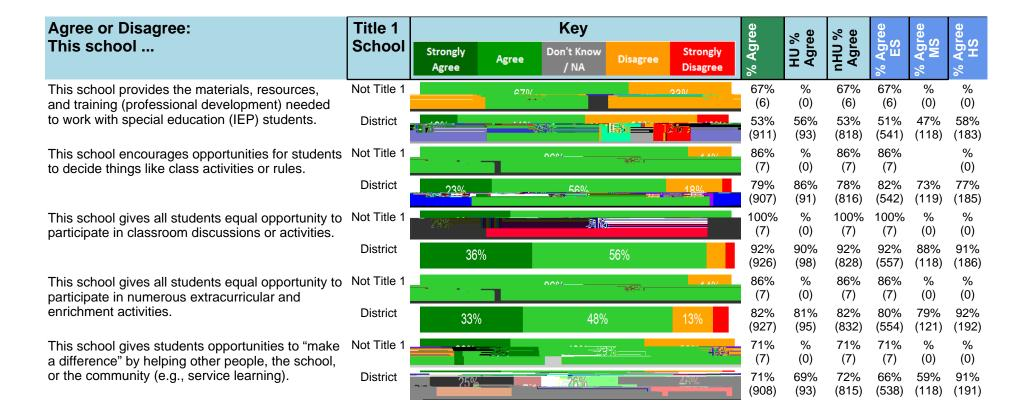
Please indicate how much you agree or disagree with the following

Please indicate how much you agree or disagree with the following statements about this school.

Please indicate how much you agree or disagree with the following statements about this school.

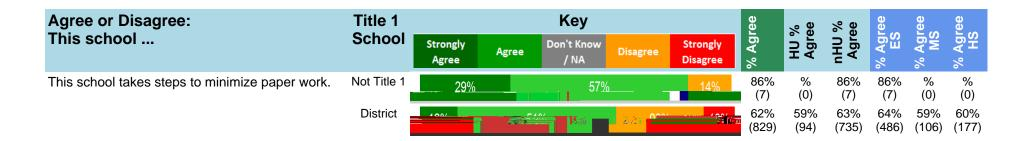
Title 1 School Strongly Agree Don't Know Disagree Strongly Disagree

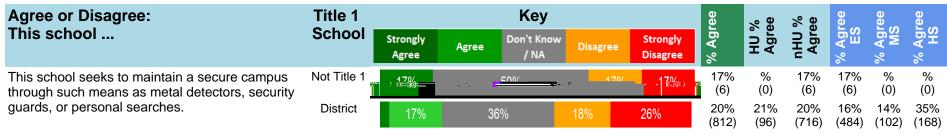
HU % Agree



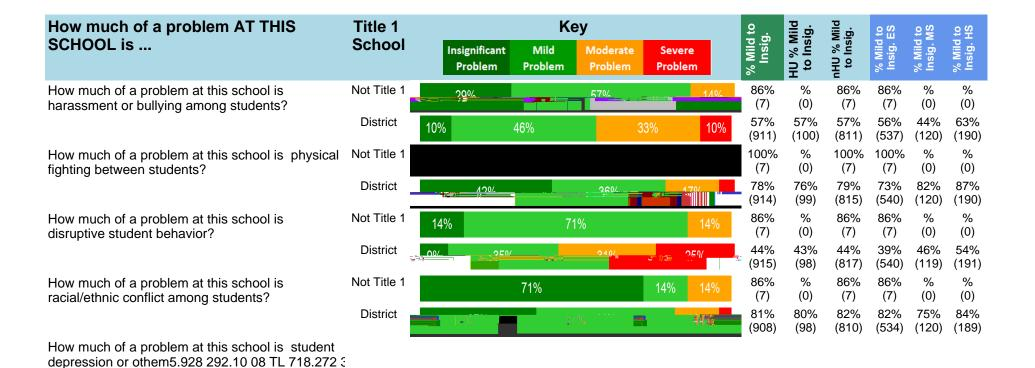
Agree or Disagree: This school ...

Title 1 School Key

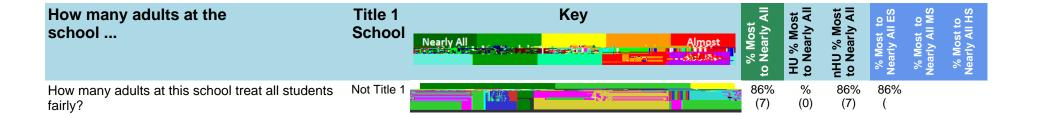




This school provides effective confidential support

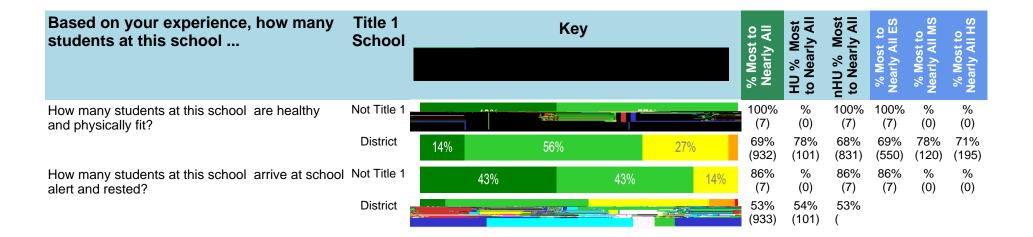






Do you feel that you need more professional development, training, mentorship or other support to do your job in the following areas?





	Staff Position											
School Type	Teacher <gr 5<="" th=""><th></th><th></th><th>Admin</th><th>Nurse/ Health Aide</th><th>Couselor / Psychologist</th><th></th><th>Paraprof/ Assistant/ Aide</th><th>Other Certified</th><th>Other Classified</th><th>Other Service</th><th>Other Role</th></gr>			Admin	Nurse/ Health Aide	Couselor / Psychologist		Paraprof/ Assistant/ Aide	Other Certified	Other Classified	Other Service	Other Role
Not Title 1	2	2	0	1	0	0	0	0	0	2	0	0
District	257	363	80	48	0	59	2	82	76	138	6	56

Notes:

This report has five question types with "Agree or Disagree" questions broken out into two separate tables. In the first and second tables, the "% Agree" columns combine "Strongly Agree" and "Agree" responses. In the third table, the "% Mild to Insignificant" column combines "Mild Problem" and "Insignificant Problem" responses. In the fourth table, the "% Most to Nearly All" column combines "Most Adults" and "Nearly All Adults". In the fifth table, the "% Yes" column